ROYPOW TECHNOLOGY CO., LTD. has a policy of improving products continuously. All the information in this catalogue is provided for reference only. We reserve the right to make revisions as well as product alterations and improvements at any time without prior notice. Trademarks are the property of ROYPOW TECHNOLOGY CO., LTD. or their respective owners. Technical data and illustrations are not binding. We assume no liability for misprints.

Version: November 12, 2024, Residential Energy Storage System



### ROYPOW (USA) Technology Co., Ltd.

Tel:

+1 512 688 5555 (Texas Office)

Email

sales@roypowusa.com

Service Support:

+1 626 269 0547

Email:

service@roypowusa.com

Web:

www.roypow.com

Head Office:

5901 Triumph St, Commerce, CA 90040, USA

Florida Office

277 Douglas Avenue, Unit 1004, Altamonte Springs, FL 32714, USA

Texas Office:

2350 Campbell Creek Blvd #100 Richardson, TX 75082, USA

Indiana Office:

5545 W Raymond St, Ste H Indianapolis, IN 46241, USA

Georgia Office

1150 Cobb International Pl NW Ste E, Kennesaw, GAUSSA52



# ROYPOW, Your Trusted Partner

# Contents

Why Choose ROYPOW

Introduction of ROYPOW RESS

Products | On-Grid/Off-Grid All-In-One RESS

Products | Off-Grid Residential Energy Storage System

Products | Off-Grid Solar Air Conditioner System

Off-Grid System Applications

**Product Support** 



### **ROYPOW** For One-stop New Energy Solutions

- R&D, manufacturing and sales of motive power systems and energy storage systems as one-stop solutions
- Covering Low-Speed Vehicles' Batteries, Industrial Batteries, as well as Residential ESS. Commercial & Industrial ESS, and Mobile ESS

### | Quality Control Certificates:

- Environmental Management System: ISO 14001:2015
- Occupational Health and Safety Management System: ISO45001:2018
- Quality Management System: ISO 9001:2015, IATF16949:2016
- ✓ Information Security Management System ISO/IEC 27001:2022
- ✓ Social Accountability SA8000:2014
- Hazardous Substance Process Management: IECQ QC 080000



### | Product Certifications:

UL 1973, UL 9540A, UL 9540, UL 2580, UL 2271, UL 1741





FCC, IEC/EN 61000-6, BS EN IEC 61000-6

**IEEE 1547** 



IEC 60730, ISO 13849-1

IEC 62619



Transport UN 38.3

EN 62477, EN 62040, (EU) 2023/1542, EN 62109-1, EN 62109-2

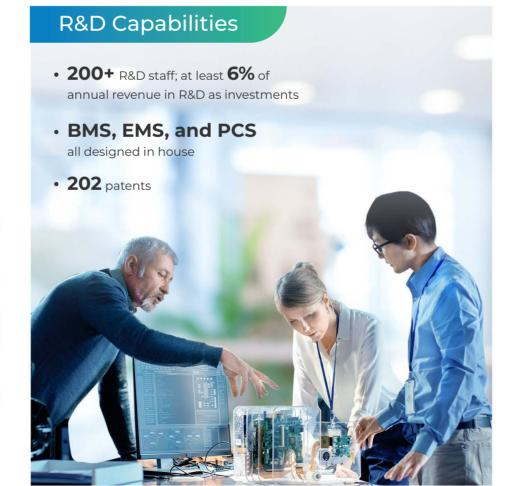


RoHS Directive 2011/65/EU & (EU) 2015/863

# **Manufacturing Capabilities** • **8** GWh/year totoal production capacity

- **3** fully automatic module lines
- 1 fully automatic AGV line
- **5** semi-automatic assembly lines
- 2 semi-automatic module lines





### **Testing Capabilities**

- . 26,909.77 sq.ft testing facility
- Authorized laboratory of the CSA group and TÜV SÜD
- Over 200 main testing equipment units, covering over 90% of the testing capabilities required by industry standards, including testing for battery cells, battery systems, chargers, vehicle energy storage systems, hybrid inverters, and materials.



#### Global Sales and Service Network







ROYPOW has comprehensively expanded its overseas market layout to ensure the localization of R&D, manufacturing, marketing and service, becoming one of your most reliable and valuable partners.



### Worldwide Service Points





#### Worldwide Warehouse Points

13	China	USA (CA/GA/TX/FL/IN)	Europe, UK, Germany	Australia	Japan	Korea	South Africa
warehouses	1	5	3	1	-1	1	1



### Upgrading to New Technology, with Our Turnkey Solutions.

With years of dedication to new energy solutions, we are proud to offer customers professional solutions for:

- > Low-speed Vehicle Batteries
- > Battery Systems for Off-highway Applications
- Residential Energy Storage Systems
- Mobile Energy Storage Systems

- > Industrial Batteries
- > Battery Systems for Emerging Applications
- > Commercial & Industrial Energy Storage Systems
- Chargers





# ROYPOW Residential Energy Storage Solutions

Reliable Power for Every Home

Meet the high-performance, safe, and intelligent residential energy storage solutions. ROYPOW RESS combines the most advanced battery management system with super power supply capacity to provide uninterrupted, sustainable energy for your working and family usages all day and help reduce reliance on the grid, save electricity costs, and promote a better life.

# **Intelligent Residential** Energy Storage System

10/12/15kW / 10~40kWh High Power, High Efficiency, High Capacity

#### **Efficient and Powerful**



- Supports a maximum PV input of 24kW, allowing for higher energy capture and output by connecting more solar panels
- High efficiency at **98**%
- <10ms backup switch time for uninterrupted power</p>
- 4 MPPTs with up to 2 strings and 27A current input per MPPT to accommodate larger panels

#### **Convenient & Flexible**

 Supports generator input with load sharing, optimizing energy use and ensuring reliable power



- Support both AC coupling and DC coupling, working for new installation or retrofit systems
- No setting or commissioning after installation

• Up to **6 pcs** working in parallel to reach 90kW for demanding load requirements




- Modular & stackable design for easy and fast installation
- Three phase available via parallel connection

### Safe and Reliable

- UL standards compliant, including UL9540 and UL9540A
- Automotive-grade LiFePO4 battery cells from the global top 2 ESS brand
- Enhanced safety with the built-in aerosol fire extinguishing system
- Multiple safety protections such as integrated Arc Fault Circuit Interrupters (AFCI) and Rapid Shut Down (RSD)
- Up to 10 years of battery design life with more than 6,000 times of cycle life
- NEMA4X (inverter) & IP65 (battery) ingress rating for outdoor installation with peace of mind
- Approved in the California Energy Commission's (CEC) Solar Equipment List

### **Intelligent Management**

- Easy to setup and connect
- Monitor and optimize energy use
- Visualize energy flow



Whole-Home Backup Power

### **ROYPOW APP**

# Achieve Your Home Energy Independence & Sustainability at Fingertips

The ROYPOW App brings all the energy into visualization for easy data monitoring and management just by fingertips anytime, anywhere to run the home energy storage system at its peak efficiency, optimize energy usage, and shave off electricity bills—all while embracing a sustainable lifestyle with effortless ease.



Real-time Monitoring & Comprehensive Visualization



& Data Encryption





Dynamic Power Flow & Generation Report



Working Mode Switch & Profit Calculation






# **4** Working Modes



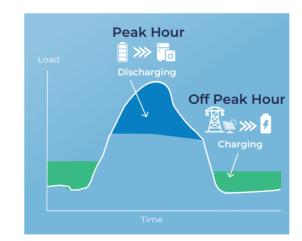
### **Self-Consumption Mode**

The power generated by the PV system will support the load and charge the battery. The excess electricity cannot be exported to the grid and the system won't draw the power from the grid.



### **Battery First Mode**

The power required by the load will be obtained from the battery first. Only when the battery is exhausted will the system draw power from the grid to support the load.



### **Peak Load Shifting Mode**

Battery charging and discharging time can be customized to reduce electricity bills. The battery can be charged from the grid at low grid price rates and discharged to supply loads when the power price is expensive.



### **Electricity Sales Mode**

Customize the peak shaving and load shifting periods. During peak grid pricing, the system operates in grid priority mode to sell electricity. In off-peak times, it switches to energy storage priority mode, focusing on storing energy.

### **System Specification**

Model	SUN10000S-U/A	SUN12000S-U/A	SUN15000S-U/A
Rated AC Output Power (W)	10000	12000	15000
Nominal Energy (kWh)		10 to 40	
Noise (dB)		≤29	
Operating Temperature Range		-4 ~ 131°F (-20~55°C), >45°C(113°F) derating	
Dimensions (WxDxH, mm)		33.3 x 7.9 x (32.1+10.7*N) in [845 x 200 x (815+270*N) mm], N=2 to 4	
Ingress Rating		Inverter: NEMA 4X, Battery: IP65	
Mounting Options	Indoor/O	utdoor, Floor standing or Wall mounted (	optional)

#### Compliance & Certificates

UL9540, UL9540A, UL1973, IEEE 1547, IEEE 1547.1, UL1741, UL1741 CRD, UL1741SB, UL1699B, UL1998, UL991, CSA C22.2, FCC Part 15B, ICES-003, UN38.3

#### **Hybrid Inverter Specification**

Model	SUN10000S-U	SUN12000S-U	SUN15000S-U
Input - DC (PV)			
Max. Power (Wp)	14400	20000	24000
Max. DC Voltage (V)		550	
MPPT Voltage Range (V)		120~550	
MPPT Voltage Range (V, full load)	235~550	200~550	225~550
Start Voltage (V)		150	
Max. Input Current per MPPT (Imp, A)	15.5	27	27
Max. Short Circuit Current per MPPT (Isc, A	3) 20	40	40
Number of MPPT		4	
Number of PV String per MPPT	1	2	2
Input - DC (Battery)			
Compatible Battery		RBmax5.1H Series	
Voltage Range (V)		75-480	
Max. Charge / Discharge Power (W)	10000 / 10000	12000 / 12000	15000 / 15000
Max. Charge / Discharge Current (A)		75/75	
Input - AC (GEN)			
Max. AC Power (W)		19000	
Max. AC Current (A)		79.2	
Rated Voltage (V) / Frequency (Hz)		240, (L1/L2) / 60Hz	
AC (On grid)			
Rated Output Power @240V (W)	10000	12000	15000
Max. Output Apparent Power @240V (VA)	10000	12000	15000
Rated Output Current (A)	41.6	50	62.5
Rated Input Power @240V(W)		20000	
Rated Input Apparent Power @240V(VA)		20000	
Max. Input Current (A)		83.3	
Rated Grid Voltage (V)		120/240, (L1/L2/N)	
Rated Grid Frequency (Hz)		60	
THDI		<3%	
Power Factor		0.8 leading to 0.8 lagging	
Efficiency			

#### AC (Back Up)

Rated Output Power (W)	10000	12000	15000
Rated Output Current (A)		79.2	
Rated Output Voltage	120/	240V, L1/L2/N	
Rated Frequency (Hz)		60	
Back-up Switch Time		<10ms	
THDV		<3%	
Overload Capacity	105% <load≤115%, 10min.="" 115%<<="" td=""><td>Load≤125%, 1min. 125%<load, 0.3="" sec.<="" td=""><td></td></load,></td></load≤115%,>	Load≤125%, 1min. 125% <load, 0.3="" sec.<="" td=""><td></td></load,>	
Protections			

PV Switch / PV Rapid Shutdown / Arc Fault Circuit Interrupter (AFCI) / GFCI/Anti-islanding Protection /DC Reverse-polarity Protection / AC Over / Under Voltage Protection / AC Over Current Protection / AC Short Circuit ProtectionInsulation Resistor Detection

C/AC Surge Protection Device	TYPE 4
------------------------------	--------

#### Environmental

Operating Temperature	-22 $\sim$ 140°F(-30 $\sim$ 60°C), derating above 45°C(113°F)	
Operating Humidity	0~95% RH	
Storage Conditions	-22 ~ 140°F(-30~60°C), 0~95% non-condensing	
Enclosure Type	NEMA Type 4X	
Max Elevation	9842ft (>6561ft derating) / 3000m (>2000m derating)	
Noise (dB)	≤29	

#### General Data

General Data		
Mounting Option	Wall Mount, indoor or outdoor	
Coupling	DC-Coupling & AC-Coupling	
Topology	Transformerless	
Cooling	Natural Convection	
Display	LCD + APP (WiFi)	
Communication Interface	RS485 / CAN / WiFi	
Dimensions (WxDxH)	33.5 x 7.9 x 21.7 in (850 x 200 x 550mm)	
Weight	121.3 lbs (55kg)	

### **Battery Module Specification**

Model	2*RBmax5.1H	3*RBmax5.1H	4*RBmax5.1H	5*RBmax5.1H	6*RBmax5.1H	7*RBmax5.1H	8*RBmax5.1H
Electric Data							
Nominal Energy (kWh)	10.24	15.36	20.48	25.6	30.72	35.84	40.96
Usable Energy (kWh)	9.58	14.37	19.16	23.95	28.74	33.53	38.32
Nominal Voltage (V)	102.4	153.6	204.8	256	307.2	358.4	409.6
Operating Voltage Range (V	89.6~113.6	134.4~170.4	179.2~227.2	224~284	268.8~340.8	313.6~397.6	358.4~454.4
Max. charge/discharge Cu	rrent (A)		50 / 7	75			

#### General Data

Battery Chemistry			LFP (LiFe	PO <sub>4</sub> )				
Weight (Kg)	233.7 lb (106 kg)	337.4 lb (153 kg)	441 lb (200 kg)	553.4 lb (251 kg)	657 lb (298 kg)	760.6 lb (345 kg)	864.3 lb (392 kg)	
	Single tower			Double tower				
Dimensions (W×D×H) (mm)	33.3 x 7.9 x 31.7 in	33.3 x 7.9 x 42.4 in	33.3 x 7.9 x 53 in	33.3 x 7.9 x 42.4, 33.3 x 7.9 x 27 in	33.3 x 7.9 x 42.4, 33.3 x 7.9 x 37.6 in	33.3 x 7.9 x 53, 33.3 x 7.9 x 37.6 in	33.3 x 7.9 x 53, 33.3 x 7.9 x 53 in	
(	845 X 200 X 805 mm	845 x 200 x 1075 mm	845 X 200 X 1345 mm	845 x 200 x 1075, 845 x 200 x 685 mm	845 x 200 x 1075, 845 x 200 x 955 mm	845 x 200 x 1345, 845 x 200 x 955 mm	845 x 200 x 1345, 845 x 200 x 1345 mm	

		845 x 200 x 1075, 845 x 200 x 685 mm	845 x 200 x 1075, 845 x 200 x 955 mm	845 x 200 x 1345, 845 x 200 x 955 mm	845 x 200 x 1345, 845 x 200 x 1345 mm
Operating Temperature	Charge: 32 to 131°F (0 to 5	5°C), -4 to 131°F (-20	) to 55°C)		
Storage temperature	≤1 month: -4 to 113°F (-20 to 45°C	C), >1 month: 32 to 9	95°F (0 to 35°C)		
Relative Humidity	5~	95%			
Max. Altitude	13123ft (>6561ft derating) /	4000m (>2000m	derating)		
Protection Degree	IP	65			
Installation Location	Indoor/Outdoor, Floor	standing, Wall mo	unted		
Communication	CAN,	RS485			



# **Off-Grid Residential** Energy Storage System

Designed to enhance energy resilience and independence. Perfect for **emergency** backup, remote locations, vacation cottages, and areas with unstable grid connections and frequent outages, offering a consistent power supply without reliance on the utility grid.

### **ROYPOW System Includes:**



#### **LiFePO<sub>4</sub> Batteries**

ROYPOW LiFePO<sub>4</sub> battery pack is a safe and efficient solution for storing excess solar energy, reducing costs, increasing energy independence, and providing backup power for your home.

Up to **16**Units in Parallel

Capacity Range: **5.1 ~ 81.6** kWh

>**6,000**Times of Cycle Life

Modular & Stackable
Design for Easy Installation

15-Min Installation

IP65 Ingress Rating Support **Battery Activation** 

Real-Time Monitoring via Bluetooth

Built-in Hot Aerosol
Fire Extinguishing System

Compatible with Leading Inverter Brands such as SAJ,
Megarevo, Luxpower, Senergy, Sacolar, and SRNE



### 5kW / 6.5kW / 8kW/ 10kW Solar Inverter

ROYPOW solar inverter offers a dependable solution for converting solar energy into usable power, optimizing energy consumption, and enhancing system performance, while ensuring smooth operation for your home.

Pure Sine Wave AC Power

Generator Input

99.9% Max. MPPT Tracking Efficiency

10ms UPS Switch Time

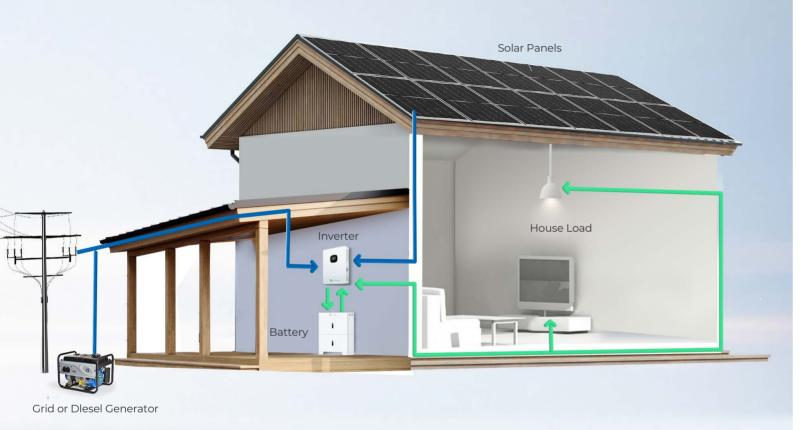
ıt

Up to 6 Unit in Parallel

Three Phase Available via Parallel Connection

### **Off-Grid Residential**

# **Energy Storage System Topoloy**





### **Technical Specifications**



Model	1*RBmax5.1L	2*RBmax5.1L2	3*RBmax5.1L2	4*RBmax5.1L2	5*RBmax5.1L2	6*RBmax5.1L2	7*RBmax5.1L2	8*RBmax5.1L2
Nominal Energy (kWh)	5.12	10.24	15.36	20.48	25.6	30.72	35.84	40.96
Usable Energy (kWh)	4.79	9.58	14.37	19.16	23.95	28.74	33.53	38.32
Scalability (kWh)				Max. 16	5 in parallel, Max. 81k	kWh		
Nominal Charge/ Discharge Current (A	50/50	100/100	150 / 150	200/200	250 / 250	300/300	350 / 350	400 / 400
Max. Charge/ Discharge Current(A)	100/100	100 / 200	150 / 200	200/200	250 / 400	300 / 400	350 / 400	400 / 400
Cell type				Lithium iron phos	sphate (LFP)			
Nominal voltage (V)	oltage (V) 51.2							
Operating voltage ra	nge (V)			44.8 ^	- 56.8			
General Data								
Weight (Kg / lbs.)	48.5 Kg 106.9 lbs.	94.3 Kg 207.89 lbs.	140 Kg 308.64 lbs.	185.7 Kg 409.39 lbs.	234.3 Kg 516.54 lbs.	280 Kg 617.29 lbs.	325.7 Kg 718.04 lbs.	371.4 Kg 818.79 lbs.
Dimensions (W × D × H mm / inch)	650x240x460 mm 25.6 x 9.5 x 18.1 inch			650x240x1450 mm 25.6x9.4x57.1 inch	650x240x790+ 650x240x1120 mm 25.6x9.4x31.1 inch+ 25.6x9.4x44.1 inch	650x240x1120 + 650x240x1120 mm 25.6x9.4x44.1 inch+ 25.6x9.4x44.1 inch	650x240x1120 + 650x240x1450 mm 25.6x9.4x44.1 inch+ 25.6x9.4x57.1 inch	650x240x1450 + 650x240x1450 mr 25.6x9.4x57.1 inch 25.6x9.4x57.1 inch
Operating temperature (°F/°C)	1		Charge: 3	2 ~ 131°F (0 ~ 55°C), [	Discharge: 4 ~ 131°F	(-20 ~ 55°C)		
Storage temperature	e (°F/°C)		≤1 month: -4	~ 113°F (-20 ~ 45°C),	>1 month: 32 ~ 95°F	(0 ~ 35°C)		
Installation location			Indoo	or/Outdoor, Floor sta	anding or Wall mou	nted		
Communication				CAN, F	RS485			
Relative humidity				0 ~ 9	95%			
Max. altitude (m / ft.)			4000 m	/13,123 ft (>2,000	m / >6,561.68 ft de	erating)		
Ingress rating				IP 6	55			
Compatible inverter	brands		SAJ / Meg	garevo / Luxpower	/ Senergy / Sacola	r/SRNE		

<sup>[1]</sup> When the ambient temperature is too low or too high, the performance of battery may be limite

IEC 62619, UL 1973, EN 61000-6-1, EN 61000-6-3, FCC Part 15, UN38.3

UL F© UN38.3

Certification

<sup>[2]</sup> All pictures shown are for reference only and data are based on ROYPOW standard test procedures. Actual performance may vary according to local conditions. Only authorized personnel are allowed to operate or make adjustments to the batteries. We reserve the right to make revisions as well as product alterations and improvements at any time without prior notice.

### **System Specification**

Model	R6500S-US	R8000S-US	R10000S-US	Harris
PV Input				
Max. PV Input Power	10000 W	11000 W	11000 W	
Max. DC Voltage	550 V	500 V	500 V	
MPPT Voltage Range	150 V - 450 V	125 V - 425 V	125 V - 425 V	
Max. Input Current	18 A / 18 A	22 A / 22 A	22 A / 22 A	
Number of MPPT	2	2	2	
Battery Input				
Battery Type	Lead-acid / LFP	Lead-acid / LFP	Lead-acid / LFP	
Rated Voltage	48 V	48 V	48 V	
Voltage Range	40 V - 60 V	40 V - 60 V	40 V - 60 V	
Max. MPPT Charging Current	140 A	180 A	200 A	
Max. Mains/GeneratorCharging Curi	rent 80 A	100 A	120 A	
Max. Hybrid Charging Current	140 A	180 A	200 A	
AC Input				
Input Voltage Range	65-140 VA	90-140 VA	90-140 VA	
Frequency Range	50 Hz / 60 Hz	50 Hz / 60 Hz	50 Hz / 60 Hz	
Bypass Overload Current	40 A	63 A	63 A	
AC Output				
Rated Output Power	6500 W	8000 W	10000 W	
Max. Peak Power	13000 W	16000 W	20000 W	
Rated Output Voltage		120/240Vac (Split Phase/Single Phase)		
Load Capacity of Motors	4HP	5HP	6HP	
Rated AC Frequency	50 Hz / 60 Hz	50 Hz / 60 Hz	50 Hz / 60 Hz	
Waveform	Pure Sine Wave	Pure Sine Wave	Pure Sine Wave	
Switch Time	10 ms	10 ms	10 ms	
Efficiency				
MPPT Tracking Efficiency	99.90%	99.9%	99.9%	
Max. Efficiency (Battery)	93%	92%	92%	
General Specifications				
Dimension (L x W x H)	584.6 x 410 x 133 mm (23.0 x 16.14 x 5.24 inch)	620 x 445 x 130 mm (24.41 x 17.52x 5.12 inch)	620 x 445 x 130 mr (24.41 x 17.52x 5.12 inc	
Weight	18.9 kg (41.66 lbs.)	27 kg (59.52 lbs.)	27 kg (59.52 lbs.)	
Installation	- · · · ·	Wall-Mounted		
Environmental Temperature Range		-10~55°C, >45°C derated (14~131°F, >113°F derated)		
Max. Altitude		>2,000m / >6,561.68 ft Derating		
Ingress Rating		IP20		
Cooling Mode		Fan		
Noise		<60dB		
Display Type		LCD Display		
Communication		Wi-Fi / RS485/CAN		
Certification		UL1741, FCC 15 Class B		

### **System Specification**

Model	R5000S-UP-120V	Bonne
PV Input		
Max. PV Input Power	5500 W	
Max. DC Voltage	500 V	
MPPT Voltage Range	120 V-450 V	
Max. Input Current	22 A	
Number of MPPT	1	
Battery Input		
Battery Type	Lead-acid / LFP	
Rated Voltage	48 V	
Voltage Range	40V-60 V	
Max. MPPT Charging Current	100 A	
Max. Mains/GeneratorCharging Current	40 A	
Max. Hybrid Charging Current	100 A	
AC Input		
Input Voltage Range	90-140 VA	
Frequency Range	50 Hz / 60 Hz	
Bypass Overload Current	63 A	
AC Output		
Rated Output Power	5000 W	
Max. Peak Power	10000	
Rated Output Voltage	120 Vac((L/N/PE Single Phase)	
Load Capacity of Motors	4HP	
Rated AC Frequency	50 Hz / 60 Hz	
Waveform	Pure Sine Wave	
Switch Time	10 ms	
Efficiency		
MPPT Tracking Efficiency	99.90%	
Max. Efficiency (Battery)	92%	
General Specifications		
Dimension (L x W x H)	446.9 x 350 x 133 mm (17.59 x 13.78 x 5.24 inch)	
Weight	14 kg (30.86 lbs.)	
Installation	Wall-Mounted	
Environmental Temperature Range	-10~55°C,>45°C Derated (14~131°F, >113°F Derated)	
Max. Altitude	>2,000m / >6,561.68 ft Derating	
Ingress Rating	IP20	
Cooling Mode	Forced Air Cooling with Adjustable Air Speed	
Noise	<60dB	
Display Type	LCD Display	
Communication	Wi-Fi / RS485	

UL1741, FCC 15 Class B

19 **UL1741 FCC 15 Class B UL1741 FCC 15 Class B** 20

Certification



# **Off-Grid Solar** Air Conditioner System

Utilizing solar energy, the system ensures a consistent power supply for air conditioning even when the grid is unreliable, allowing users to stay comfortable regardless of power fluctuations. Its efficient design reduces energy costs and promotes sustainability, making it an ideal choice for off-grid living.

### **ROYPOW System Includes:**



### **DC48V Inverter Air Conditioner**

Deliver efficient cooling and operate quietly, creating a comfortable environment. Perfect for off-grid cottages.

14 hours+ of runtime

12,000 BTU/h cooling capacity

As low as 35dB noise

>15 EER high efficiency



### **MPPT Solar Charge Controller**

Efficiently optimize energy capture from solar panels and ensure maximum power transfer to the batteries, while providing comprehensive charging and discharging protection.

Up to **99%** MPPT efficiency

Support solar panel 2 in series / more in parallel



### **LiFePO<sub>4</sub> Batteries**

Designed for efficiency, reliability, and safety, the batteries ensure an uninterrupted power supply to run the air conditioner throughout the night.

Up to 16 units in parallel

Capacity range: 5.1kWh ~ 81.6kWh

>6,000 times of cycle life

10 years of warranty

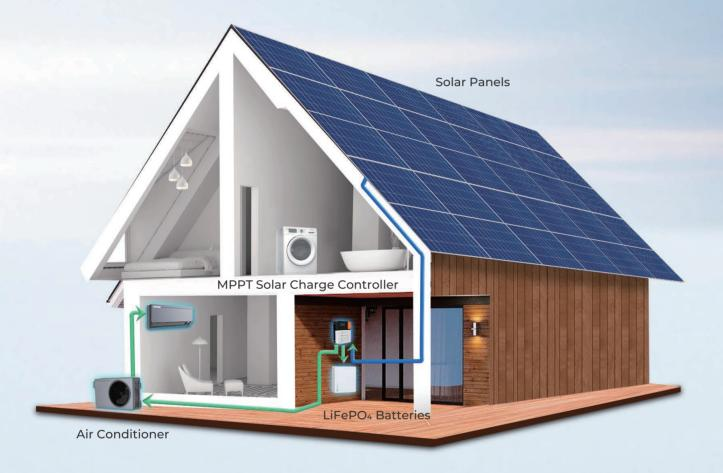


### **Recommended Solar Panels**

3PCS of 480W solar panels

Total 1500 W solar panel power

# Off-Grid Solar Air Conditioner System Topoloy





### **System Specification**

Model XKF-12-FTT DC 48 V Rated input voltage Inverter / Non-inverter Inverter Mode Cooling / Heating Refrigerating capacity 5,000 ~ 12,000 BTU / h (1,500 ~ 3,500 W) 300 ~ 830 W Refrigerating power 12,000 BTU / h (3,520 W) Rated cooling capacity 750 W Rated cooling power Energy efficiency ratio (EER) 15 BTU / w.h Max. rated input current 25 A Heating capacity 2,700 BTU / h (800 W) Input power of heating 800 W Air flow ≥294 CFM (≥500 m<sup>3</sup>/h) Temperature range 61°F - 86 °F (16°C - 30°C) R410A Refrigerant Outdoor unit waterproof level IPX4 35 dB Indoor unit noise level Outdoor unit noise level 52 dB Indoor unit dimension (L x W x H) 26.1 x 7.7 x 11.7 inch (663 x 197 x 296 mm) Outdoor unit dimension (L x W x H) 35.5 x 9.4 x 20.4 inch (902 x 240 x 519 mm) Indoor / outdoor unit weight 13.2 lbs (6.0 kg) 66.1 lbs (30.0 kg)

 $Note: \ All \ data \ are \ based \ on \ ROYPOW \ standard \ test \ procedures. \ Actual \ performance \ may \ vary \ according \ to \ local \ conditions$ 

### **System Specification**

#### RBmax5.1L-F



Model	1*RBmax5.1L-F/FA	2*RBmax5.1L-F/FA	3*RBmax5.1L-F/FA	4*RBmax5.1L-F/FA	5*RBmax5.1L-F/FA	6*RBmax5.1L-F/FA	7*RBmax5.1L-F/FA	8*RBmax5.1L-F/FA	
Nominal Energy (kWh)	5.12	10.24	15.36	20.48	25.6	30.72	35.84	40.96	
Usable Energy (kWh)	4.79	9.58	14.37	19.16	23.95	28.74	33.53	38.32	
Scalability (kWh)		Max. 16 in parallel, Max. 81kWh							
Nominal Voltage (V)		51.2							
Operating Voltage Range (V)		44.8-56.8							
Nominal Charge/ Discharge Current	(A) 50/50	100 / 100	150 / 150	200/200	250 / 250	300/300	350 / 350	400 / 400	
Max. Charge/ Discharge Current(	A) 100/100	100/200	150 / 300	200 / 400	250 / 400	300 / 400	350 / 400	400 / 400	

### **Technical Specifications**

Model	Xm4830AL	Representation (Control of the Control of the Contr
PV Input		MOPF our Completions
Max. PV Open Circuit Voltage	150 Vdc	
MPPT Operating Voltage Range	(Battery Voltage + 2 V) ~ 110 Vdc	
Max. PV Input Power	400 W / 12 V, 800 W / 24 V, 1,200 W / 36 V, 1,600 W / 48 V	
Battery		
Battery Type	Lead-acid / Lithium-ion / User-defined	
Rated Voltage	12 / 24 / 36 / 48 Vdc	
Voltage Range	8 ~ 64 Vdc	
Rated Charging Current	30 A	
MPPT Charging Mode	Buck Charging	
Load		
Load Type	Resistive Load, Inductive Load, Capacitive Load	
Rated Load Voltage	Equal to Battery Voltage 12 / 24 / 36 / 48 V	
Rated Load Current	30 A	
Load Operation Mode Light Contro	ol, Light and Time Control, Manual Mode (Default), Debugging Mode	e, Normally Opened
Efficiency		
MPPT Tracking Efficiency	>99%	
Max. Charging Conversion Efficiency	85% ~ 98% (10% ~ 100% of Load Power)	
Communication		
TTL	Baud Rate 9,600 kps	
RS485	RS485 Communication Port	
General Specifications		
Weight	7.94 lbs. / 3.6 kg	

10.24 x 8.5 x 3.88 inch / 260 x 216 x 98.5 mm

IP32

-35°C ~ 65°C / -31°F ~ 149°F

Technical data and illustrations are not binding. We assume no liability for misprints.




Dimension

Ingress Rating

Operating Temperature Range

# Versatile Off-Grid System


Ideal for powering homes, remote cabins, rural areas as well as the regions where the grid access is limited, unavailable, or unreliable. Go off the grid with peace of mind.















# Support You Can Count on

At ROYPOW, as a global leading energy storage solution provider with an extensive global service network and an experienced technical team, we offer exceptional support to help you maximize the benefits of your residential energy storage system, ensuring that installers receive the support they need at every stage.



Sales Support

Provide detailed product introduction material to help you effectively showcase the features and benefits of our energy storage solutions to potential customers. Give professional advice to help you choose the best product tailored to homeowners' needs.



Product Installation

We provide comprehensive installation support, including training sessions, detailed manuals, and readily available technical assistance. By equipping installers with the necessary resources, we aim to enhance efficiency and ensure customer satisfaction.



Techinical Support We will provide answers to common questions, including features, installation, troubleshooting, and technical guides. For specific queries, our dedicated customer service team is available to answer to ensure users receive timely and effective assistance.



Product Integrations

We offer guidance on integrating our system with existing systems, such as solar PV and generators. With tailored advice on setup and compatibility, it will help ensure seamless operation and maximize energy efficiency for optimal performance.



Marketing Support

We provide marketing materials to help installers promote our products. We actively participate in various trade shows for brand promotion and conduct advertising campaigns to increase visibility.

Additionally, we share sales leads with installers to support your business growth.